University of Arkansas Cossatot Assessment Plan for College Core Abilities and Co-Curricular Activities

Initial plan completed February 2019 by the Assessment Committee

Co-Curricular added July 2019

Revised April 2022; May 2023

INTRODUCTORY INFORMATION

Mission

UA Cossatot embraces diversity and is committed to improving the lives of those in our region by providing quality education, outstanding service, and relevant industry training.

Core Values

- We believe in the humanity of each individual, and no one has the right, in word or deed, to lower the existence of another human being.
- We believe each student should have the opportunity to excel to his/her full potential to acquire skills for the workplace and to enrich himself/herself through general education to become more understanding and tolerant of human differences.
- We believe integrity, honesty, perseverance, patience, kindness, justice, and faith in one's personal efforts are hallmarks to which the College shall always strive toward and help our students to achieve these values.
- We believe a rural college must be comprehensive in its curriculum and open to the varying academic difference and past experiences of our stakeholders. Through superior service and mastery of teaching, we will help students to help themselves become the individuals they strive to be.

Vision


UA Cossatot seeks to be a leading community college and the local gateway to higher education and training by providing innovative and creative opportunities to learn, grow, and achieve with a focus on equitable educational opportunities, students and their success, and a commitment to communities and their development.

UA Cossatot Philosophy of General Education

UA Cossatot believes that general education is providing the opportunity for students to acquire knowledge and skills necessary for living and working in today's global society.

The College has established a required core of general education courses for the Associate of Applied Science degrees, the Associate of Arts and Science degrees, and the Technical Certificates. General education is integrated into teaching each college course so that one or more of these concepts are practiced.

Students who earn an Associate degree or Technical Certificate are expected to demonstrate proficiency in the following core abilities:



The core abilities represent the college learning outcomes (College Core Abilities).

The *Communication* core ability includes skills such as reading, writing, speaking, citations, and teamwork.

The *Occupational Skills* core ability consists of safety and employability skills and encompasses pertinent occupation-specific skills for the Skilled and Technical Sciences and Medical Education students, although Professional Studies and General Education may have some as well.

The *Life Skills* core ability measures student learning in the areas of leadership, problem solving and critical thinking.

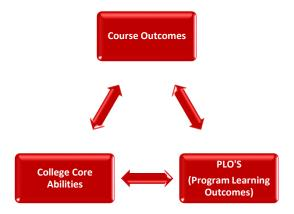
The *Technology* core ability includes all technological skills that students use for learning, including but not limited to microscopes, computers (hardware, software), calculators, and industry specific tools.

The *Social Values* core ability comprises cultural diversity, social responsibility, public issues, academic integrity, and ethics.

COLLEGE CORE ABILITY ASSESSMENT

Introduction

Assessment at UA Cossatot is a faculty driven process. Faculty are involved in every step of the assessment process. The primary goal of the core ability assessment is to improve curriculum design and graduate well-rounded students who have the potential to achieve their learning and career goals. To achieve its assessment goals, the College collects assessment performance data and uses it to make changes in curriculum. College core ability assessment at UA Cossatot is tied directly to the institution's mission to improve the lives of those in our region by providing quality education.



Assessment Plan Structure

The Assessment Council was created to develop and implement the assessment process. Members are responsible for implementing the assessment plan, evaluating its success, and sharing results with faculty, staff, students, and the community. In addition, members lead conversations about learning and provide assessment data and recommendations to anyone making decisions at the course, program, and institutional levels. The assessment program is student-centered because assessment starts with the student and then loops back to the faculty when data are analyzed. The College Core Ability assessment plan makes everyone on campus more accountable for student learning. The Assessment Council and Institutional Research and Assessment director oversee the assessment process and guide faculty and administration in a three-year assessment cycle.

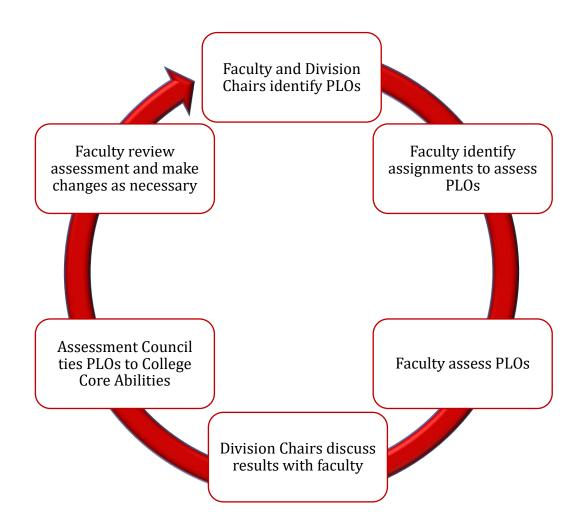
Faculty, Division Chairs, Curriculum Committee, Assessment Council, and CAO are responsible for ensuring current and new courses remain aligned and relevant to students, employers, and transfer institutions.

Assessment Council Members

Sarah Chesshir, Division Chair of Professional and Technical Programs Kim Dickerson, Division Chair of Medical Education
Crystal Sims, Division Chair of General Education and Transfer
Shawna Stinnett, Director of Institutional Research and Assessment
Tamla Heminger, OTA Director
Jennifer Sanderson, PTA Director
Carolyn Armstrong, Business Faculty
Stephanie Ringgold, Math Faculty
Sam Nutt, Industrial Maintenance Faculty
Rebecca Stobaugh, English Faculty

The Assessment Process

- Step 1: Faculty work with division chairs to determine/update PLOs.
- Step 2: Faculty and Division Chairs work together to complete curriculum maps, identifying courses to be used for PLO assessment.
- Step 3: Faculty and Division Chairs create a timeline for PLO assessment. At least one PLO must be assessed each fall and spring semester.
- Step 4: Faculty identify the assignment(s) to be used to assess the PLOs.
- Step 5: Faculty set the alignments in Blackboard and/or keep identified assignments submitted in other ways.
- Step 6: Faculty collect identified assignments throughout the semester.
- Step 7: At the end of the semester, program faculty assess the collected assignments (100% of total collected) using existing methods.
- Step 8: Faculty complete a Program Assessment Report Form (each semester) and submit to appropriate division chair.
- Step 9: The division chairs collect Program Assessment Report Forms and review results with program faculty.
- Step 10: The Assessment Council correlates PLOs to the College Core Abilities using the Core Ability Assessment Analysis Form.
- Step 11: The Assessment Council makes recommendations for next steps.
- Step 12: Division chairs and/or directors discuss recommendations with program faculty.
- Step 13: All PLO and College Core Ability assessment results are sent to the Director of Institutional Research and Assessment.
- Step 14: Assessment results are shared with the public via the College website.



Evaluation of the Assessment Plan

The Assessment Council will review this Assessment Plan at least once every three years.

Assessment Plan Goals

The UAC Student Outcomes Assessment Plan has five major goals:

- 1. Provide leadership, direction, and training for faculty and encourage the development of effective assessment activities for the classroom.
- 2. Enable faculty to collect, analyze, and document patterns of evidence that demonstrate strengths and weaknesses of the assessment activities used in the classroom.
- 3. Ensure the data collected by faculty are used to improve student learning.
- 4. Channel assessment results into program/college improvements.
- 5. Provide faculty, administration, students, and community with assessment results for institutional improvement.

More detail of these goals is included in the charts below.

1. Provide leadership, direction, and training for faculty and encourage the development of effective assessment activities for the classroom.

Activity	Description	Date	Responsibility
Assessment Council education	Assessment Council members attend assessment workshops/conferences.	Ongoing	Assessment Council
Faculty development	Assessment Council members provide training for faculty. Faculty may attend assessment workshops or webinars.	Ongoing	Assessment Council and Faculty

2. Enable faculty to collect, analyze, and document patterns of evidence that demonstrate strengths and weaknesses of the assessment activities used in the classroom.

Activity	Description	Date	Responsibility
Review PLOs	Review PLOs to ensure they align with College Core Abilities and specialized accreditation and/or transfer partners.	Every three years	Division Chairs and Faculty
Review assignments selected for PLO	Identify and/or develop assignments used to measure PLOs.	Ongoing	Faculty
Collect and assess identified assignments	Align assignments in Blackboard or collect paper assignments to assess PLOs.	Each semester	Faculty

3. Ensure the data collected by faculty is used to improve student learning.

Activity	Description	Date	Responsibility
Provide faculty support in linking assessment to academic change	Organize and review assessment activities and provide in-service training.	Ongoing	Assessment Council and Division
Provide Assessment Council members dedicated time to work on assessment activities	Give Assessment Council the opportunity to work on assessment in an assessment day at the end of the semester.	Each semester	Assessment Council

4. Channel assessment results into program/college improvements.

Activity	Description	Date	Responsibility
Assessment Day	Assessment Council correlates PLO assessment to College Core Abilities and makes recommendations for next steps.	Each semester	Assessment Council
Departmental meetings	Division chairs will review the assessment activities with faculty to ensure they meet the needs of the program.	Each semester	Division Chairs and faculty

${\bf 5.\ Provide\ faculty,\ administration,\ students,\ and\ community\ with\ assessment\ results\ for\ institutional\ improvement.}$

Activity	Description	Date	Responsibility
Complete Program Assessment Report Form	Complete program assessment for one PLO each semester.	Each semester	Faculty
Complete Core Ability Assessment Analysis Form	Complete college core ability assessment using data from PLO assessment.	Each semester	Assessment Council
Publish assessment data (College Core Abilities and PLOs).	All PLO and College Core Ability assessment results are sent to the Director of Institutional Research and Assessment and will be shared with the public via the College website.	Yearly	Director of Institutional Research and Assessment

CO-CURRICULAR ASSESSMENT

Introduction

UA Cossatot defines co-curricular activities as experiences that are hands-on, future focused, put ideas into practice, and showcase achievements. Through participation in co-curricular activities, students have the opportunity to establish relationships, develop multicultural awareness, and create a sense of community while developing leadership and social skills.

HLC defines co-curricular activities as learning activities, programs and experiences that reinforce the institution's mission and values and complement the formal curriculum. Examples include study abroad, student-faculty research experiences, service learning, professional clubs or organization, athletics, honor societies, career services, etc.

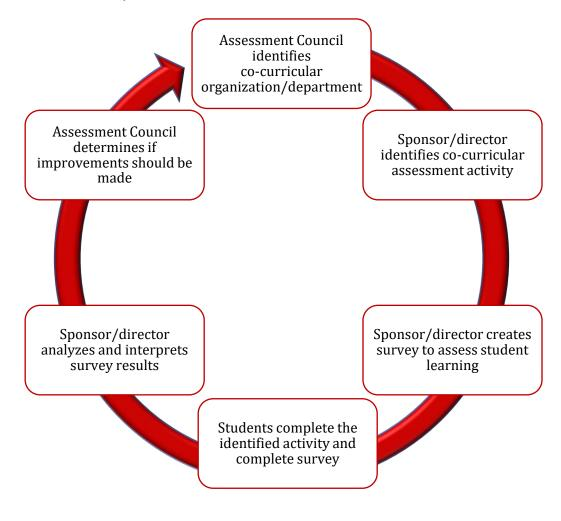
Co-curricular activities are typically characterized by their separation from academic courses: they are not graded, students do not earn academic credit for participation, they may take place outside of regular operational hours, and they may be conducted or governed by outside organizations.

The Assessment Process

- Step 1: Identify academic and non-academic organizations/departments to be used for co-curricular assessment.
- Step 2: The organization sponsor/department director identifies an assessment activity and creates a survey template to be used to assess student learning.
- Step 3: The sponsor/director completes the Co-Curricular Assessment Planning Form and submits the form to the Assessment Council Chair.
- Step 4: Students complete the identified activity and complete survey.
- Step 5: The sponsor/director analyzes and interprets survey results to determine how well the learning outcome was met.
- Step 6: The sponsor/director completes the Co-Curricular Assessment Report and submits the report to the Assessment Council Chair and Director of Human Resources.
- Step 7: The Assessment Council determines if activity, data collection, evidence, and improvements are quantifiable and meets with sponsor/director as necessary.
- Step 8: All PLO and College Core Ability assessment results are sent to the Director of Institutional Research and Assessment.
- Step 9: Assessment results are shared with the public via the College website.

Co-Curricular Assessment Methods

All co-curricular activities are assessed using a survey.





UA Cossatot Program Assessment Report Form

Contact Name:		
Email:		
Date:		
Program Information		
Program Name		
Division		
Program Assessment Faculty		
Semester Data Collected		
Assessment Data Program learning outcomes	s must be assessed on a 3-year rotating schedule. At least one	
following semester.		Ī
outcome per program must include the results on separa	be assessed each semester. If you assess more than one outcome,	
Which outcome was measured for this program?		
What method was used to		
assess the outcome?		
Example: survey, rubric,		
checklist, etc.		
What were the results?		
Were the results different from what you expected? If so, why were they different?		
How are you going to use		
these results?		
Example: change the		
curriculum, increase		
instruction time, change		
assessment method, etc.		



UA Cossatot Core Ability Assessment Analysis Form

COMMUNICATION				
Program Name	Assessment Results (from assessment	Did results indicate student	Next Steps (Maintain	Meet with faculty, provide
	report form)	learning?	or Revise)	extra guidance, etc.

OCCUPATIONAL SKILLS				
Program Name	Assessment Results	Did results	Next Steps	Follow Up and Timeline
_	(from assessment	indicate student	(Maintain	Meet with faculty, provide
	report form)	learning?	or Revise)	extra guidance, etc.

LIFE SKILLS				
Program Name	Assessment Results (from assessment report form)	Did results indicate student learning?	Next Steps (Maintain or Revise)	Follow Up and Timeline Meet with faculty, provide extra guidance, etc.

TECHNOLOGY				
Program Name	Assessment Results	Did results	Next Steps	Follow Up and Timeline
	(from assessment	indicate student	(Maintain	Meet with faculty, provide
	report form)	learning?	or Revise)	extra guidance, etc.

SOCIAL VALUES				
Program Name	Assessment Results	Did results	Next Steps	Follow Up and Timeline
_	(from assessment	indicate student	(Maintain	Meet with faculty, provide
	report form)	learning?	or Revise)	extra guidance, etc.



Co-Curricular Assessment Instructions

PLANNING	G FORM (To be completed ONLY in the semester of the assessed activity)
Step 1	Complete the contact information on the academic or non-academic cocurricular assessment planning form. Then, describe details about the activity before the event is conducted.
Step 2	For academic programs only, specify the Program Learning Outcome(s) that is/are measured for this activity.
Step 3	Select the UA Cossatot Core Ability(ies) that aligns with your activity and identify performance criteria.
Step 4	Create the assessment survey using the template and statement bank. The survey should range from a minimum of five statements to a maximum of ten statements.
Step 5	Send completed form and survey template to the Chair of Assessment Council, Sarah Chesshir, via email to schesshir@cccua.edu.

Complete the assessment activity and administer the co-curricular survey to your students

DEDORT (To be completed POTH fell and enring competers for anonger navment)
KEPUKI (To be completed BOTH fall and spring semesters for sponsor payment)
Step 1	Report all activities performed and time spent on each. If no activity is to be assessed, skip to step 5. Otherwise, continue to step 2.
Step 2	Analyze your student survey data.
Step 3	Complete the contact information on the academic or non-academic cocurricular assessment report.
Step 4	Complete the Student Activity Analysis on the academic or non-academic cocurricular assessment report after the event is concluded.
Step 5	Send completed form and completed student surveys to the Chair of Assessment Council, Sarah Chesshir, via email to schesshir@cccua.edu . Send completed form only to Director of Human Resources, Kelly Plunk, via email to kplunk@cccua.edu
Step 6	The Assessment Council will perform a data analysis and make recommendations based on completed student survey and Assessment Report.



Contact Name:

Program:

Email:

UA Cossatot

Academic Co-Curricular Assessment Planning Form

Date:	
Higher Learning Commission Cocurric	cular Definition
values and complement the formal curric service learning, professional clubs or or	programs and experiences that reinforce the institution's mission and rulum. Examples: Study abroad, student-faculty research experiences, ganization, athletics, honor societies, career services, etc. Retrieved cies/core-component-4-b-what-does-hlc-mean-cnJpY3VsYXIiXQ==
	for the semester activity in the boxes below by
September 1st for Fall semester acti	ivities and February 1 st for Spring semester activities.
Title of activity	
Club or program sponsoring activity	
Date(s) or duration of activity	
Description of activity	
Funding needed to complete activity	
Funding source for activity	
Primary goals of activity	
Estimated number of student	
participants	
Signature of activity sponsor	

Please link your Program Learning Outcomes (PLOs) for this activity to the relevant UA Cossatot core abilities (COLTS). The core abilities are Communication, Occupational Skills, Life Skills, Technology, and

Assessment

Instrument

Survey

Performance Criteria (example: x% of

students will...)

Social Skills. Attach your blank survey to this form.

UA Cossatot

Core Ability

Program Learning

Outcome(s)



Non-Academic Co-Curricular Assessment Planning Form

Contact Name:		
Department:		
Email:		
Date:		
Higher Learning Com	nmission Cocurricular Definition	
values and compleme	earning activities, programs and experiences that reinforce on the formal curriculum. Examples: Study abroad, student-	-faculty resea

CO-CURRICULAR: Learning activities, programs and experiences that reinforce the institution's mission and values and complement the formal curriculum. Examples: Study abroad, student-faculty research experiences, service learning, professional clubs or organization, athletics, honor societies, career services, etc. Retrieved from: https://www.hlcommission.org/policies/core-component-4-b-what-does-hlc-mean-bycocurricular.html?highlight=WyJjb2N1cnJpY3VsYXliXQ=="https://www.hlcommission.org/">https://www.hlcommission.org/

Diagna complete all relevant details for the competer activity in the boyes helpy by			
Please complete all relevant details for the semester activity in the boxes below by September 1 st for Fall semester activities and February 1 st for Spring semester activities.			
Title of activity			
Club or program sponsoring activity			
Faculty or staff sponsor of activity			
Date(s) or duration of activity			
Description of activity			
Funding needed to complete activity			
Funding source for activity			
Primary goals of activity			
Specify the relevant College Core Ability(ies) (CLO) for this activity. The core abilities are Communication, Occupational Skills, Life Skills, Technology, and Social Skills.			
Estimated number of student participants			
Assessment Instrument	Survey		
Performance Criteria (example: x% of students will)			
Signature of activity sponsor			



UA Cossatot Academic Co-Curricular Assessment Report

Contact Nam	ne:	
Program:		
Email:		
Date:		
Include all n needed. Cal	emester Activities neetings, activities, fundraising events, etc. and time spent on each. Add add culate total time spent on all activities and enter in the red box. <mark>For payment</mark> vember 15 th for Fall activities and April 15 th for Spring activities.	
DATE	ACTIVITY	HOURS
	TOTAL HOURS	

Student Activity Analysis					
Please complete all relevant details for p	Please complete all relevant details for post-assessment follow-up in the boxes below.				
Title of activity					
Date of activity					
Were the performance criteria (from	No	Yes - as is	Yes - with modification		
the planning form) met?					
Describe the impact of this learning					
experience on participating students:					
How could this activity be enhanced					
to provide a more deliberate learning					
experience?					
Should the activity be repeated?	No	Yes - as is	Yes - with modification		

^{**}Complete the table below <u>only</u> in the semester the assessed activity is completed**

If you selected "Yes – with	
modification," Describe	
recommended modifications:	
Strengths of activity	
Weaknesses of activity	
Printed name of activity sponsor:	
Signature of activity sponsor:	
Date of signature:	

Survey Analysis				
Table to be completed by the Assessment Council				
Did survey responses indicate student learning?	No	Yes - as is	Yes - with modification	
Recommendations/Action Steps		1		



recommended modifications:

Contact Name:

UA Cossatot

Non-Academic Co-Curricular Assessment Report

Department:					
Email:					
Date:					
Include all r	emester Activities meetings, activities, fundrais Iculate total time spent on a vember 15 th for Fall activitie	ll activities and enter i	n the red box. <mark>For pay</mark>		
DATE		ACTIVITY		HOURS	
			TOTAL HO	URS	
Complete	**Complete the table below <u>only</u> in the semester the assessed activity is completed				
	i <mark>vity Analysis</mark> lete all relevant details for p	nost-assessment follow	y-un in the hoxes helow	W	
Title of activ		iose assessment jonovi	ap III the boxes belov		
Date of activ	•				
	erformance criteria (from	No	Yes - as is	Yes - with modification	
the planning	=				
Describe the	impact of this learning				
experience of	on participating students:				
	his activity be enhanced				
experience?	more deliberate learning				
-	ectivity be repeated?	No	Yes - as is	Yes - with modification	
If you select	ed "Yes – with				

Strengths of activity	
Weaknesses of activity	
Printed name of activity sponsor:	
Signature of activity sponsor:	
Date of signature:	

Survey Analysis			
Table to be completed by the Assessment Council			
Did survey responses indicate student learning?	No	Yes - as is	Yes - with modification
Recommendations/Action Steps			•



Co-Curricular Assessment Student Survey

Contact Name: Program / Department:		1	2	3	4	5
		Strongly Disagree	Disagree	Neutral	Agree	Strongly Agree
Core Ability	Survey Statement					
Example:	Example:					
Communication_1	This activity improved my verbal communication skills.					



Co-Curricular Bank of Student Survey Statements

Instructions: Create the assessment survey using this statement bank. Survey statements should range from a minimum of five statements to a maximum of ten statements.

Core Ability: Communication

Communication_1	This activity improved my verbal communication skills.
Communication_2	This activity provided me with skills to communicate with a diverse student population.
Communication_3	This activity improved my communication skills through writing.
Communication_4	This activity gave me the opportunity to improve my communication skills.
Communication_5	Participation in this activity provided me the ability to utilize effective communication skills.
Communication_6	I feel that participation in this activity has taught me how to conduct research.

Core Ability: Occupational Skills

<u> </u>	5
Occupational Skills_1	I will use what I learned today to achieve my occupational goals.
Occupational Skills _2	This activity taught me about challenges people in my chosen occupational field face.
Occupational Skills _3	I feel that participation in this activity has taught me more about my chosen occupational field.
Occupational Skills _4	This activity provided me with knowledge and understanding of appropriate occupational practices in the field.
Occupational Skills _5	Participating in this activity has taught me the importance of being knowledgeable in my content area.
Occupational Skills_6	I feel that I have learned about safety practices by participating in this activity.
Occupational Skills_7	I feel that participation in this activity has improved my employability skills.

Core Ability: Life Skills

Life Skills_1	This event provided me with skills to manage my time.
Life Skills _2	This activity improved my ability to think independently.
Life Skills _3	This activity allowed me to learn and demonstrate the principles of effective teamwork and collaboration.
Life Skills _4	This activity improved my ability to think about problems from

	multiple perspectives.
Life Skills _5	This activity improved my ability to work with others who think differently than I do.
Life Skills_6	This activity helped me respect the views of people who see things differently than I do.
Life Skills_7	This activity has given me the opportunity to improve my leadership skills.
Life Skills_8	This activity has provided me with confidence in who I am as an individual.
Life Skills_9	I feel that participation in this activity has taught me how to think critically.

Core Ability: Technology

Technology_1	This activity improved my knowledge of computer software (MS Word, Excel, PowerPoint, etc.)
Technology _2	I feel that participation in this activity has taught me more about current technology.
Technology _3	This activity provided me knowledge of appropriate uses of technology in my field.
Technology _4	I believe that participation in this event allowed me to see the value of technology in my professional life.

Core Ability: Social Skills

Core Ability. Social Skills	
Social Skills_1	This event has provided clarification on social responsibility and what I believe is right.
Social Skills _2	I feel that participation in this activity has taught me to be a better citizen.
Social Skills _3	This activity helped me better understand my personal values and beliefs.
Social Skills _4	My involvement in this activity helped me understand how political and social issues affect the community.
Social Skills _5	My participation in this activity increased my awareness of social responsibility.
Social Skills _6	As a result of this event, I feel more responsible to engage in my community.
Social Skills _7	This activity helped me recognize my personal values and ethics.
Social Skills _8	This event increased my awareness about diversity and multicultural sensitivity.